For Earth, For Life

KUBOTA WHEEL LOADER RT250-2



Engine output (PS): **26**

Machine weight (kg): **2400 / 2605**

POWERFUL, MANOEU AND VERSATILE

Each job requires a specialized tool. The RT-2 loaders are perfectly designed for all kinds of application, such as construction, gardening, public works and agriculture. With the perfect balance between performance, compactness, safety and comfort no job is too big for the KUBOTA wheelloaders.

SHAFT DRIVE TRANSMISSION

In low gear the RT250-2 has a traction force of 18.000 N. This power is distributed to the front wheels with a drive shaft. The driver has all this power in low gear while having a drive speed of up to 20 km/h in high gear. With the limited slip differential, even the roughest terrains can be handled.



HYDROSTATIC TRANSMISSION (HST)

The hydrostatic transmission is equipped with high performance pump which guarantees an efficient transmission of the engine power to the wheels.



VRABLE



KUBOTA ORIGINAL ENGINE : Powerful, efficient and low emission

KUBOTA engine is known for its reliability and durability. It is strong and powerful with respect for the environment especially for noise and emissions.

RT250-2



Engine output RT250-2: 26 PS

HEAVY DUTY CHASSIS

The thickness of the material used, the load resistance and the compactness are the key features of the chassis of the RT-2 series. In addition, the hydraulic tank is enclosed within the frame which provides additional counterweight.



PIVOTING ARTICULATION

With an articulation of 45° and an oscillating angle of 4.0° , the RT250-2 can drive through tight space's without creating any damage on the surface.



COMFORT / PERFORM MAINTENANCE

The drivers position of the RT250-2 is designed around the driver. All buttons and switches are easily reachable. The drivers seat has a headrest and 2 armrest for optimal comfort during long work days. The optional closed cabin has a heater, radio and 4 workinglights.

DASHBOARD

The dashboard provides the operator with easy to read guages for both the fuel level & engine water temperature and with additional warning lights for engine oil pressure, water temperature and battery charge. Therefore, you can operate your wheel loader in full confidence.



MULTI-FUNCTION OPERATING LEVER AND STEERING COLUMN

The user friendly designed multifonction lever allows to control all the main functions of your articulated wheel loader: shuttle switch, auxiliary circuit (according to the versions) and, of course the front attachment functions. The steering wheel is tiltable in order to offer the best driving position to the operator.







IANCE

VERSATILE AND COMPACT

With a machine weight of 2400 kg for canopy version and 2605 kg for cabin version and a fork operating capacity of 1100 kg (straight position, standard tyres, without additional counterweight), the RT250-2 is the ideal articulated wheel loader for construction jobs which require power and manoeuvrability.



DELUXE CABIN (OPTION) WITH HEATER AND RADIO

The delux cabin on the RT250-2 is equipped with a heater to clear the mist on the windows and keep the driver warm during cold winters. Working lights give perfect vision allround in the dark.



DAILY MAINTENANCE

The main components which require daily check such as engine oil level, coolant level, air filter and radiator are easily accessible, thanks to the wide opening engine bonnet. In addition, the offset battery off terminals allow a quick starting assistance in the event of battery default.



TRANSMISSION CONTROL

The hydrostatic transmission is controlled by a pedal located on the right side of the steering column. A simple action of the right foot on the pedal acts simultaneously on the engine rpm and also on the hydrostatic pump. The operator can control the travel speed with full concentration on the front attachments being used.



SAFETY / SECURITY

A safe and comfortable driving position. The optional cabin is made to keep the driver warm during the coldest working hours. All canopy, foldable canopy and deluxe cabin are ISO approved ROPS/FOPS.

COUNTERWEIGHT

The counterweight is integrated in the rear part of the frame. An additional counterweight of 125 kg is available as en option to improve the stability.



Kubota Genuine and Approved Parts

for maximum performance, durability and safety





LIGHTING EQUIPMENT

The KUBOTA wheelloaders are equipped with a working light on the lifting arm. To increase visibility 5 more working lights, halogen or LED, can be added. Road lights can be fitted as an option to make the wheelloader road legal.



CABIN OR SAFETY CANOPY AND COMFORT SEAT

The RT250-2 is available with cabin or with canopy. In both case's, the protective structures are certified ROPS ISO3471 and FOPS ISO3449. In order to insure a good operating comfort, the seat is fitted with two arm rests and a safety belt.

Standard and optional equipments

Model	RT250-2
Engine/Fuel system	111230-2
KUBOTA original engine (Stage V)	•
Double air filter	•
Oil cooler	•
Travel system	
Hydrostatic 4 wheel drive with automotive control	•
8 ton planetary axles (HD version) with 18.000 N pulling force	•
Limited slip on both axles	•
Hand throttle	0
Hand inching	0
Pro-inching	0
Different tires	0
Hydraulic system	
Hydraulic quick coupler	•
Hydrostatic transmission	•
Inching and brake pedal (left)	•
Multi function joystick	•
Floating position	•
Lever behind joystick for AUX control (mechanical control)	•
Extra mechanical controlled AUX line	0
Electrical controlled AUX line	0
2nd Electrical controlled AUX line	0
Double gear pump	0
Single / double side stop	0
Safety vavles	0
Leak oil	0
Free return	0
Driving position	
Safety roof	•
Weight-adjustable seat with arm rests and back rest	•
Seatbelt	•
Tilt steering	•
Safety doors	•
Mudguard wideners	0

Accessories



QUICK COUPLER

RT250-2 is equipped with hydraulic quick coupler for easy and fast change of attachments.







Standard equipment
Optional equipment

	• Standard equipment	o Optional e	quipment
Model			RT250-2
Safetyroof deluxe			0
Rear view mirrors			
2 front and 2 back working ligh ROPS (Roll-over Protective Str FOPS (Falling Object Protectiv	ructure)/		
Safety doors			
Foldable safety roof (clearance	height 1845mm)		0
Safety doors ROPS (Roll-over Protective Str FOPS (Falling Object Protectiv	· ·		
Foldable safety roof (clearance	height 1845mm)		0
Rear view mirrors			
2 front and 2 back working light	ts on the roof		
Safety doors ROPS (Roll-over Protective Str FOPS (Falling Object Protectiv	· ·		
Cabin			0
Cabin with heater			
2 front and 2 back working ligh	ts on the cabin		
Radio			
Side mirrors			
Emergency exit hammer ROPS (Roll-over Protective Str FOPS (Falling Object Protectiv	· ·		
Lighting			
Flashing warning light halogen			0
Flashing warning light LED			0
Traffic lights + 2 mirrors haloge	n		0
Traffic lights + 2 mirrors LED			0
Additional working light haloge	n		0
Additional working light LED			0
Other			
13 pin Trailer socket to the bac	k		0
3 pin socket on the front or bac	k		0
Reverse buzzer			0
Counterweight 125 kg			0
Combination towing hook			0
Three point lifting mechanism Extra double acting Hydr. Func			0
Parallel indicator on tilt cylinder	r		0
Kit engine heater 220v			0
Boom suspension*			0
Oscillation stabilizer*			0
Other QC			0

*For further information consult your local dealer.

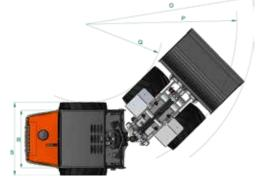
Tire	Width cm	Calc. Speed km/h
11.5/80-15,3 AS	110	19
31x15,5-15 AS	131	17
31x15,5-15 X-trac	136	18
31x15,5-15 SKID	132	17
400/50-15 Grass	132	17
15.0/55-17 AS	128	19
33x15,5-15 X-trac	136	18,8
33x15,5-16,5 Grass	136	18,3

*Theoretical data

Specifications

Model			RT250-2
Operating weight (canopy/cabin)		kg	2400 / 2605
Engine			
Manufacturer			Kubota
Model			V1505 Stage V
Horse power (ISO9249)	ł	W	19
	1	PS	26
Number of cylinders			4
Displacement		сс	1498
Transmission			
Туре			Hydrostatic with automotive control
	А	kg	1580
	В	kg	1100
Operational specifications	С	kg	850
with pallet fork in straight position (ISO 14397)	D	kg	2525
and tipping Load (G) measured on hinge point*	Е	kg	1660
	F	kg	1150
	G	kg	2050
Travelling			
Tyre size			11.5/80-15.3 AS
Travelling speed	k	m/h	0-10 km/h 0-20 km/l
Traction force		N	18.000
Angle of oscillation		0	4
Auxiliary oil flow	I/	min	40
Auxiliary oil pressure	ł	bar	210
Noise level			
Sound pressure level (LpA)(canopy/cabin)	dE	3 (A)	≤101
Sound power level (LwA (2000/14/EC))	dE	3 (A)	≤101
Hand arm system vibration	n	n/s²	≤2.5
Whole body vibration	n	n/s²	≤2.5
Capacity			
Fuel tank		I	30
Hydraulic oil tank		I	54
Engine oil		I	5,3
Front / rear axle oil			3,5

no additional counterweight.



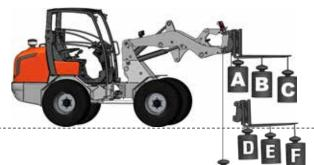
Dimensions

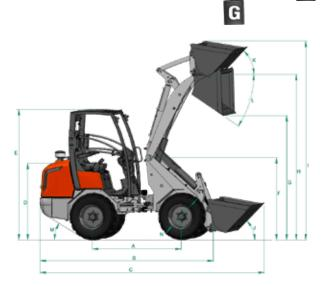
Machine dimensions*

Model			RT250-2
Α	Wheel base	mm	1643
в	Overall length without bucket	mm	3247
С	Overall length with bucket	mm	4015
D	Seat height	mm	1341
Е	Overall height	mm	2322
F	Front frame height	mm	1731
G	Dumping height	mm	2144
н	Max. height at hinge pin	mm	2944
I	Max. lifting height at bucket	mm	3532
J	Roll back angle at ground level	deg	43
к	Roll back angle at max. height	deg	45
L	Dumping angle	deg	43
М	Rear climbing angle	deg	28
Ν	Diameter of standard wheel	mm	850
0	Turning radius with bucket	mm	2972
Р	Turning radius (outer wheel)	mm	2560
Q	Turning radius (inner wheel)	mm	1460
R	Tread	mm	850
S	Overall width	mm	1100
_	Articulation angle	deg	45
_	Ground clearance	mm	230

 \star The data have been measured on the standard version.

Specifications are subjects to be changed without notice.





★ All images shown are for brochure purposes only. When operating the wheel loader, wear clothing and equipment in accordance to local legal and safety regulations.

KUBOTA EUROPE S.A.S.

19 rue Jules Vercruysse Zone Industrielle - CS 50088 95101 Argenteuil Cedex France Téléphone : (33) 01 34 26 34 34 Télécopieur : (33) 01 34 26 34 99 http://www.kubota-eu.com

