KUBOTA MINI-EXCAVATOR

KX771-3





Reaching a higher level of performance is easy when you've got the most digging power in your class. The Kubota KX71-3 mini-excavator.

Operate the KX71-3 mini-excavator's control levers. And you've got the most efficient, on-the-job performance within your hands. That's because the KX71-3 delivers the largest digging depth and reach of all mini-excavators with a long arm in its weight category. Even with the long arm, it amazingly generates the largest power in its class for both arm and bucket digging. Furthermore, the KX71-3's lifting power is so strong. Together with a host of robust features that complete the package, making the KX71-3 the stand-alone leader in performance.



With the ability to deliver the most digging power, plus the efficiency of a long arm, the KX71-3 produces the largest digging depth of all long-arm mini-excavators*. Even with its long arm specification, the KX71-3 amazingly generates the biggest force for both arm and bucket digging*. Moreover, it has the ability to perform a wide range of tasks. (* In its class.)



Swing bracket bushes

To enhance durability, we've adopted bushes at all fixing / pivot points.

Dozer cylinder hoses

Utilising a more efficient twopiece design, the KX71-3's dozer cylinder hoses can be quickly replaced on the spot.



Upgraded features to keep your performance up while keeping downtime down.

Deluxe cabin

To keep you operating longer, our larger cabin delivers maximum comfort. It provides more legroom, an adjustable suspension seat, a radio installation kit, plus excellent visibility. Both cabin and canopy offer the security of ROPS/FOPS.

Increased rear visibility

The KX71-3 has a 28 % reduiced overhang while maintaining the same level of stability as our conventional model. Now. KX71-3 offers increased rear visibility and easier operation in confined areas.

Low noise level

When designing the KX71-3, we kept a focus on being environmentally and operator friendly. Thus, the KX71-3's noise level in the cabin is an amazingly low 79 dB.



Double-opening bonnet

Both daily maintenance and repairs will become fast and easy with the double-opening bonnet. When both panels are opened, virtually all components are within quick reach.



Kubota V1505-EBH engine

The powerful and reliable Kubota V1505-EBH engine provides economical and environmentally clean power. The engine is so fuel efficient, a full tank gives 10 hours of continuous work.


Safety lock system

To prevent unexpected machine movement, the safety lever must be raised to lock out the travel levers and pilot controls before the engine will start.



Kubota Intelligent Control System


An innovative upgrade that always keeps you in tune with the KX71-3's vital signs. The Kubota Intelligent Control System is equipped with warning indicators for engine, fuel, temperature, and oil; a service mode that enables accurate troubleshooting; and standard indicators which display current working conditions such as engine rpm, hour meter, and more.



Language selection display



Information when service time comes



Low fuel display



2-speed travel switch

With the 2-speed travel switch re-located from the floor to the dozer lever, you'll enjoy enhanced dozer operation whenever changing travel speeds.

Wrist rest

With this new feature, to assist with smooth operation and create less operator fatigue, wrist rests are fitted as standard. Slight adjustments are easy to make, plus operation is smooth and less fatiguing.

Boom swing / Auxiliary operation

For easier operation, the boom swing pedal and auxiliary hydraulic operations are controled by independent pedals—with one pedal located on the right side of the floor and the other on the left side.



Standard Equipment

Engine/Fuel system

- Double element air cleaner
- Electric fuel pump

Cabin

- ROPS (Roll-Over Protective Structure, ISO 3471)
- FOPS (Falling Objects Protective Structure) level 1
- Weight-adjustable full suspension
- Seatbelt
- Hydraulic pilot control levers with wrist rests
- Travel levers with foot pedals
- Cabin heater for defrosting & demisting
- Emergency exit hammer
- Front window power-assisted by 2 gas dampers
- 12 V power source for radio-stereo

• Location for 2 speakers and radio antenna

Undercarriage

- 300 mm rubber track
- 1 x upper track roller
- 3 x outer flange type lower track
- 2 speed travel switch on dozer lever

Canopy

- ROPS (Roll-Over Protective Structure, ISO 3471)
- FOPS (Falling Objects Protective Structure) level 1
- Weight-adjustable full suspension seat
- Seatbelt
- Hydraulic pilot control levers with wrist rests
- Travel levers with foot pedals

Hydraulic system

Safety system

- Engine start safety system on the left console
- Travel lock system on the left console
- Swivel lock system
- Boom anti-fall circuit in the control valve

Working equipment

- 1150 mm arm
- Auxiliary hydraulic circuit piping to the arm end
- 2 working lights on cabin and 1 light on the boom

Optional Equipment

Working equipment

• 1350 mm arm (long arm)

Undercarriage

• 300 mm steel track (+95 kg)

Cabin

Radio/stereo installation kit

Safety system

- Warning buzzer
- Anti-theft device

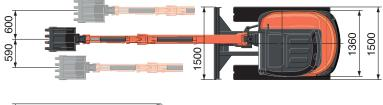


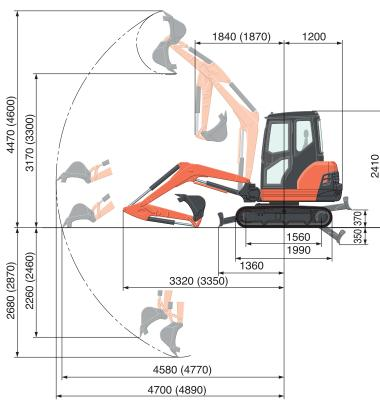
SPECIFICATIONS

WORKING RANGE

*Rubber	shoe	type
---------	------	------

							*Rubber shoe type		
Marilet and the			abin	(Std. arm/l	ong arm)	kg	2790/2800		
Machine weight		nt Ca	anopy (Std. arm/Long arm) kg			2685/2695			
Bucket capacity, std. SAE/CECE						m^3	0.07		
Bucket with side teeth				mm	505				
width	with	out si	de	teeth		mm	480		
	Mode	el					V1505-E2-BH-10EU		
	Type	oe e					Water-cooled, diesel engine		
Fngino (Outn	utput ISO9249			PS/	rpm	27.5/2300		
Engine	Outp				kW/	rpm	20.5/2300		
	Num	ber o	f c	ylinders			4		
	Bore	re x stroke mm					78 x 78.4		
	Disp	lacen	nent cc			1498			
Overall	length	(Sto	l. a	rm/Long a	ırm)	mm	4520/4550		
Overall	heiaht		Cabin mm			2410			
Overan	neigne		Ca	nopy		mm	2430		
Swivelli	ng spe	ed				rpm	9.4		
Rubber	shoe v	vidth				mm	300		
Tumble	Tumbler distance mm					1560			
Dozer si	ize (wi	idth	c he	eight)		mm	1500 x 300		
	P	1,P2					Variable displacement pump		
Flow		ow r	ate		ℓ,	32.2+32.2			
Hydraul	ic H	ydraı	ulic pressure MPa(kgf/cm²)				23.5 (240)		
pumps	P	3					Gear pump		
		ow r	rate ℓ /min				18.4		
		ydraı	ulic pressure MPa(kgf/cm²)			20.6 (210)			
		c	Δ	rm (Std. /L	ong) kN	(kgf)	17.5/16.2 (1790/1650)		
Max. dig	gging	rorce	В	Bucket kN (kgf)			25.2 (2570)		
Boom swing angle (left/right)				deg	80/60				
Auxiliary circuit Hydra			v ra	rate ℓ/min			50.6		
		auli	ulic pressure MPa(kgf/cm²)			20.6 (210)			
Hydraulic reservoir				ℓ 3					
Fuel tank capacity ℓ				45					
		Low	km/h			2.7			
speed	3	High	า		km/h		4.6		
		-		Cabin	kPa(kgf/cm		26.5 (0.270)		
Ground contact pressure					25.0 (0.255)				
Ground clearance mm 305									
							-		





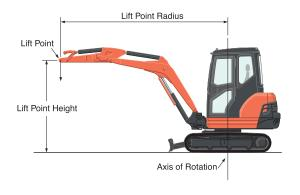
(): Long Arm Unit: mm

LIFTING CAPACITY

With Cabin, Rubber shoe, Standard Arm						Unit: kN (ton)	
Lift Point Height		point radius	(2.5m)	Lifting point radius (max.)			
	Over-	front	0	Over-	0		
	Blade Down	Blade UP	Over-side	Blade Down	Blade UP	Over-side	
2.0m	5.4(0.55)	5.4(0.55)	5.4(0.55)	-	-	-	
1.5m	6.7(0.68)	6.7(0.68)	6.1(0.62)	-	-	-	
1.0m	7.9(0.81)	6.9(0.70)	5.9(0.60)	4.5(0.46)	3.4(0.35)	3.0(0.31)	
0m	8.8(0.90)	6.7(0.68)	5.7(0.58)	-	-	-	

With Cabin, Rubber shoe, Long Arm Unit: kN (ton)

Lift Point Height		point radius	(2.5m)	Lifting point radius (max.)			
	Over-	front	0	Over-	0		
	Blade Down	Blade UP	Over-side	Blade Down	Blade UP	Over-side	
2.0m	4.8(0.49)	4.8(0.49)	4.8(0.49)	-	-	-	
1.5m	6.1(0.62)	6.1(0.62)	6.1(0.62)	-	-	-	
1.0m	7.4(0.75)	6.9(0.70)	5.9(0.60)	4.1(0.42)	3.3(0.33)	2.9(0.29)	
0m	8.7(0.89)	6.6(0.67)	5.6(0.57)	-	-	-	



^{*} The lifting capacities are based on ISO 10567 and do not exceed 75 % of the static tilt load of the machine or 87 % of the hydraulic lifting capacity of the machine.

^{*} The excavator bucket, hook, sling and other lifting accessories are not included on this table.

^{*} Working ranges are with Kubota standard bucket, without quick coupler.
*Specifications are subject to change without notice for purpose of improvement.

KUBOTA EUROPE S.A.S.

19 à 25, Rue Jules Vercruysse -Zone Industrielle - B.P. 50088 95101 Argenteuil Cedex France Téléphone : (33) 01 34 26 34 34 Télécopieur : (33) 01 34 26 34 99